

IMAGINE YOUR PROJECT







aesthetics

Decide on its colors and sound style so that your gate reflects the soul of your home.





ASK YOURSELF

GOOD QUESTIONS WHICH TYPE OF OPENING?



SWING OR SLIDING

Depending on the configuration of your entrance, choose to equip it a swing gate (2 leaves) or a sliding gate (1 or 2 leaves).

WHICH DEGREE OF PRIVACY?



FULLY SHEETED, SEMI-OPEN, FULLY OPEN

Determine the level of privacy you want to offer your property.

WHICH STYLE?



CONTEMPORY, TRADITIONAL OR CLASSIC

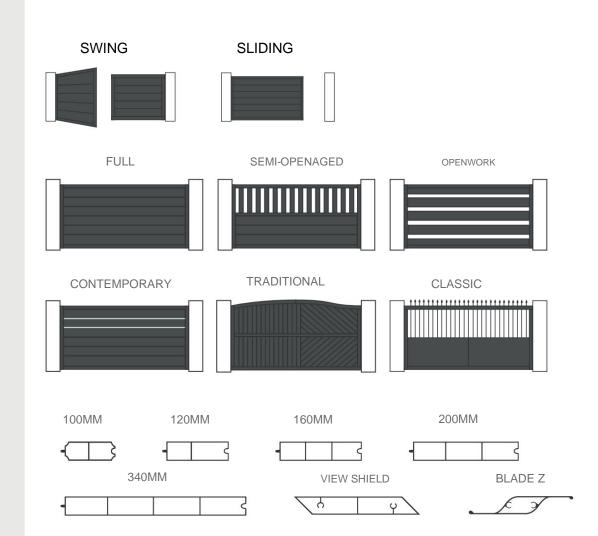
Emphasize the style of your home with a gate that adapts perfectly hers.

WHICH TYPE OF BOARDS?



100mm, 120mm, 160mm, 200mm, 340mm, Z slats or privacy screen

The width of the blades intensifies the style you have chosen for your entry.



WHICH TYPE OF OPENING?

A gate serves to protect and demarcate your property.

It beautifies your entrance by giving style to your entire exterior.

Before looking at the design, it is important to ask the question of the type of opening. You must take into account the configuration of your space to define which of a swing or sliding gate is most suitable for your home.

Do not hesitate to ask your installer for advice!



SPOILED

SWING

This solution is ideal if your entrance is installed on land with sufficient deep to accommodate the opening swinging with two leaves.

The leaves can have dimensions different (1/3 or 2/3 for example).



SPOILED

SLIDING

This solution saves space entry clearance level but must have space at the side for accommodate the leaf.

It is possible to put two leaves antagonistic sliding doors, opening on one side and on the other.

THE GATE SLIDING SELF-SUPPORTING

Sometimes, the ground does not accommodate the rail for the sliding gate wheels. In these cases, a self-supporting gate can be considered as a solution. It involves less masonry work as it only needs hanging on the side.

ADAPTATION TO SLOPES

CEBEL adapts to all terrains and offers installation solutions to compensate for their slope, whatever the type of opening you choose.

THE PORTALS AND THE RULES TOWN PLANNING

Before choosing a gate, it is important to check the legal obligations for its installation and the town planning rules in force (PLU).

In addition, the gate must respect the boundaries of your land.

WHICH DEGREE OF PRIVACY?

The filling of a gate determines your level of privacy.

Opening part or all of the gate can allow light to pass through lightly. However, your property is then visible from the outside. A solid gate, for its part, completely hides you from passing glances.

Do not hesitate to ask your installer for advice!



PORTAL **OPEN**

The gate slats are spaced apart. It is then possible to see your property while securing it.



PORTAL SEMI-OPEN

Only part of the gate is made up of spaced slats to limit the visibility of your property from the outside.



PORTAL FULLY SHEETED

The gate slats are glued to each other to prevent your property from being visible from the outside.

WHICH STYLE?

The style of gate you choose will depend on the architecture of your home and your preferences.

Thanks to tailor-made, CEBEL can study all your requests so that your entrance has a unique portal.

PORTAL

CONTEMPORY

Contemporary gates are straight and are decorated with accessories to personalize your entrance (edging, decorations, decorative sheets, etc.).

PORTAL

TRADITIONAL

Traditional gates have timeless designs.
They are adorned with shapes such as gendarme hats, hangers or oblique crosspieces.

PORTAL

CLASSIC

Classic portals borrow from them their wrought iron style.

ARICA FULL

MAUNA LOA



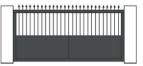
ARICA OPENWORK



SAHARA



CLASSIC STRAIGHT



ATACAMA



GANYMEDE



MAYON



BEIPAN



CLASSIC FITTED



HULL



ORION



KUNSHAN



HAIWAN



CLASSIC GENDARME



WHICH BOARDS?

In addition to the style and shape of your gate, certain models are available in several blade types.

You can choose the infill for your gate to give a different look and style to your entrance.

Choose the 120 mm blades for their quality-price ratio or the 340 mm blades for their more sober and modern design.



BLADES OF 120MM



BLADES OF 160MM



Z



BLADES OF 200MM



VIEW SHIELD

THE LAYOUT OF BLADES CHANGE IT LEVEL OF PRIVACY

Glued together, spaced apart or in a special shape, the slats change your level of intimacy.

THE CHOICE OF BLADES AND THE WIND

The Z slats and privacy screens have the advantage of a solid gate while allowing the wind to pass through. Their shape prevents whistling and reduces wind resistance.

However, for very windy regions, an openwork or semi-openwork gate is strongly recommended.



BLADES OF

DISCOVER THE CEBEL PALETTE


Make an impression with CEBEL standards

Colors influence emotions, communicate messages and define atmospheres. They are essential for visual perception and creative expression. CEBEL has selected for you 20 trendy colors that will highlight your entrance.

200 optional colors

Choose from more than 200 RAL colors to give your gate the ideal color or match it with your joinery.

Do not hesitate to consult a color chart with your installer to get a precise idea of the color rendering.




BI-TONE

100% tailor-made, all CEBEL models can be dressed in two-tone. This option is free for a mix of two standard colors.

WOOD MATERIAL EFFECT

Aluminum can be adorned with a very realistic wood tone without the hassle of maintenance.


Dare the bi-material effect for an original portal in keeping with the times.







THE TIMELESSNESS OF BLACK & WHITE





PURE WHITE

Elegant, modernized and refined white, this is where it all begins.

A garden entrance marked by charm, calm and serenity. Traffic white with warmer tones than RAL 9016 embodies authenticity and softness. Pure white is a timeless and delicate shade that tends towards creamy white.

It combines with many colors and harmonizes tenderly with light wood.

WHITE SIGNALING

A bright entrance, a refined style, a blanc de blanc like a great vintage.

Timeless and goes with everything, this bright white embodies the taste for beauty. It illuminates your gardens, highlights the shapes and creates a luminous atmosphere. From contemporary gates to classic gates, white crosses eras and all styles without losing its popularity.

OMIG





BLACK SANDED

Sanded black makes its entrance. In a masterful vegetal atmosphere, this shade combines matte and shiny contrasts of metal. Thanks to the metallic pigments, its shimmering finish makes it a not-quite-straight black.

It is softer than deep black.


It elegantly fits properties with stone architecture and works perfectly with the style of urban villas. Sandblasted black goes well with joinery of all colors including wood; while giving them character.


DEEP BLACK

Deep black stands out and complements all styles. It gives depth and refinement while bringing sobriety.

Black adapts, blends and combines with the space. It brings character and sublimates without weariness.

Deep black creates a visual break with a strong personality.






ALUMINUM GRAY GREY SAND GRAY

Home spirit, garden spirit, greige is a warm color, in tune with the times and very trendy. Located between gray and beige, this shade magnifies your property and highlights your home. It brings a delicate final touch that is decidedly chic.

The atmosphere of your garden is harmonious, balanced and soft. Greige is a safe bet. It pairs nicely with white joinery.

Push open the doors of escape, enter your garden. The sandy gray comes from the dark sand of certain beaches. This charismatic, charismatic mineral shade offers sophistication and boldness while remaining basic. Depending on the weather, the light, the shadows, this gray transforms. Its pigments with metallic reflections which compose it give it a boost of radiance. Beautifully elegant and warm, it is increasingly popular.



UMBER GRAY

A charming entrance for a timeless and welcoming atmosphere. This is the promise of umber gray. Here, gray mixes with brown and is presented with great taste. Combined with a fence of this color which demarcates your outdoor living room from the rest of the vegetation, it creates a natural atmosphere. Take full advantage of this intimate environment.

This umber gray brings balance and character.

CHARCOAL GREY

From the gardens of today to the gardens of tomorrow.

A very popular gray for decades, it remains unbeatable and timeless. Anthracite gray is a dark gray tending to navy blue. Its asset? It fits everywhere!

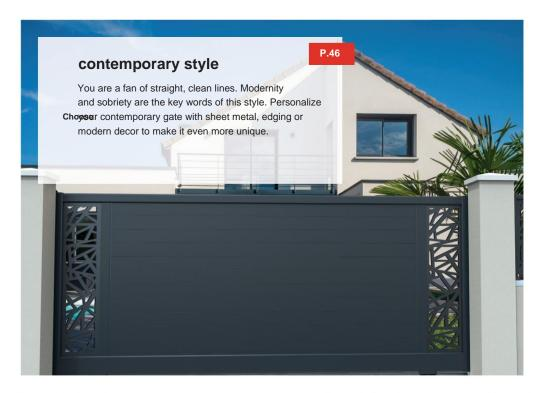
This intense and elegant color works in all environments and with many, many colors.

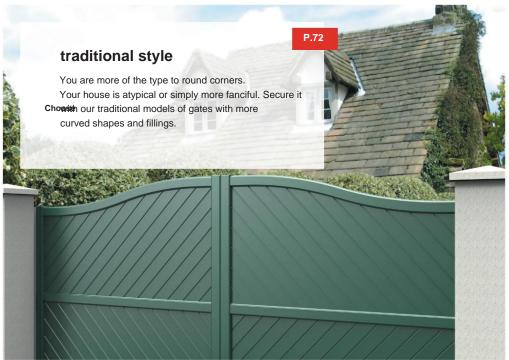
Anthracite gray has the particularity of modernizing an entire ensemble, including your garden!

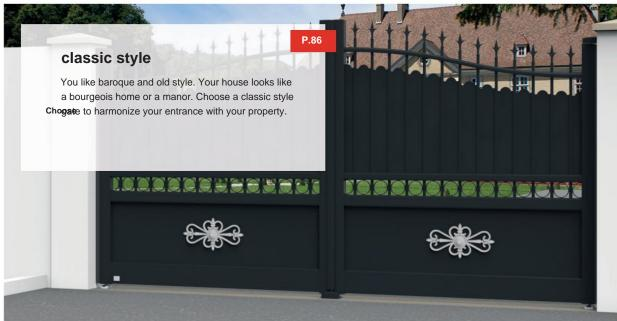
ROATE

FIND YOUR STYLE













THE PORTALS CONTEMPORARY

Inspired by recent, modern homes, contemporary gates draw their style from straight, clean lines for a sober finish. Personalize your gate by adding borders, decorative sheets or decorations for a unique style.

Whatever type of opening you need and the degree of privacy you want, CEBEL's contemporary models will adapt to your needs. The hardest part will be making a choice among all these models.

ARICA FULL



MAUNA LOA



ATACAMA



GANYMEDE



HULL



ORION



THEIR FEATURES

In contemporary gates, all CEBEL gate models have a high straight crossbar. The straight-shaped portal has a rectangular appearance, resolutely modern.

Their filling is infinitely customizable so that you can best adapt them to your expectations and needs.

LEAF / SLIDING

Each gate model exists in a swing or sliding

You can personalize it 100% by choosing the dimensions of your portal, but also by determining its filling, its colors, its customizations.

Design your gate from A to Z: don't hesitate to mix colors and slat sizes for even more originality.

EXTERIOR IN

AGREEMENT

Each model has its matching gate and fence. Do not hesitate to inquire for a completely matching exterior.



ARICA FULL


"Sobriety and simplicity"

This range of straight gates with simple and sober lines allows you to find a model that fits easily into all environments. Its finish highlights its contemporary design.





CEBEL CATALOG 2024-2025 - 48



ZOOM ON HIS SUCCESS

Every year, the ARICA model is the most popular. Its timeless sobriety makes it a real all-purpose portal. The 200 mm slat model has had its effect and is ranked number 1 in sales for the 5th consecutive year. He is unbeatable.









Zoom on

COLORS

Combine the colors with the minimalist style of ARICA and obtain a tailor-made gate that harmonizes with your garden, your joinery and your region.





Zoom on

THE TWO-TONE

Combine two distinct colors and create a unique portal. Choose a sober and timeless shade for the gate frame, and dare more fanciful shades for its filling.

Be bold: be yourself!





Zoom on SPECIAL BLADES


The ARICA gate can be adorned with special slats such as louvered slats (screening) or Z slats. Arranged horizontally, they give an appearance that combines aesthetics and functionality.

They bring visual lightness while highlighting your entrance and creating a subtle play of light and shadow.










Zoom on

POLES

Combine business with pleasure by opting for aluminum posts in the same color as your gate. A perfect and optimal solution for a contemporary design without masonry to be carried out.





MAUNA LOA

"Design and linear"

This range of gates with clean lines and an ultra-design style will beautify and modernize your entrance.

The borders elegantly mark and adorn the MAUNA LOA. It's up to you to choose their number, location and color.







ZOOM ON HIS SUCCESS

Due to its simplicity and its borders which give it a certain elegance, the MAUNA LOA is one of the best-selling contemporary gates. The borders emphasize its linear and modern design.





Zoom on

ITS BRUSHED EDGES

Horizontal and vertical borders accompany the lines of your gate. Stand out with this range of MAUNA LOA which will highlight the elegance and modernity of your entrance.

Customize with background and style!







Zoom on

THE TWO-TONE

Push your personalization to the limit and create the portal that suits you. Two-tone of different colors or two-tone of a color and a wood tone to mix materials, it's up to you.





Zoom on ITS COLORED EDGES

Want originality in all subtlety? The CEBEL borders mark and personalize your entrance.


Show off your creativity with thicker borders that can be the color of your choice.

Sometimes all it takes is a pinch of audacity and a bit of inspiration to create your portal as a true mirror of your personality.










Zoom on **POLES**

Combine business with pleasure by opting for aluminum posts in the same color as your gate. A perfect and optimal solution for a contemporary design without masonry to be carried out.



GONUTE MPORARY



ATACAMA

"Artistic and inspiring"

A range of straight gates where many decorative choices are possible. Choice of sheets and choice of location will make it unique, just like your entrance.






ZOOM ON HIS SUCCESS

ATACAMA is the successful portal of the moment. Its simple and elegant style adapts to many entrances.

Its advantage? Its personalization. It is available in several models thanks to the new cut sheets. Create your own!








ZOOM ON SHEETS

CEBEL offers you a wide range of decorative sheets to beautify and give a very personal character to your gate. With multiple geometric or natural inspired patterns, the choice is yours.

Find the decorative sheets on page 40.







ZOOM ON

THE TWO-TONE

Very trendy at the moment in our homes, two-tone is arriving in our gardens. Shades of color or two-tone color and wood. Create and stand out with modernity.





ZOOM ON SPACED BLADES


The spaced blades on the ATACAMA portal give the model an airy style. In the category of semi-openwork gates, it fits perfectly into a visibility game in front of your home.

You can choose the more economical 160 mm blade or the more contemporary look of the 200 mm blade.









Zoom on

POLES

Combine business with pleasure by opting for aluminum posts in the same color as your gate. A perfect and optimal solution for a contemporary design without masonry to be carried out.





GANYMEDE

"Original and personalized"

Between the choice of colors and patterns, a multitude of possibilities are available to you for the GANYMÈDE range of gates. Beautify your gate as you wish with brushed aluminum decorations.





ZOOM ON ITS DECORS

The decorations have an eye for detail. They adorn your gate with great style and create for you a unique entrance that suits you.

The smooth, metallic surface of the decor reflects the light in a subtle way.

Find the decorations on page 42.







HULL

"Distinctive and refined"

Discover the CARÈNE model with clean and distinctive lines adorned with a brushed aluminum decor framed by a 340mm blade. This gate presents a unique combination of originality, modernity and durability.






ZOOM ON HIS SUCCESS

Decorations can take the form of geometric patterns, clean lines or artistic details, adding a unique and personalized touch to the structure.

Find the decorations on page 42.







ORION

"Modern and futuristic"

When a CARENE and a MAUNA LOA cross, they give an ORION. Assemble brushed aluminum decorations and aluminum edging for an avant-garde look.





ZOOM ON HIS SUCCESS

The aesthetics of the portal evoke a feeling of modernity. The wide slats of the gate are highlighted by borders, adding a distinctive touch to the overall style. These borders combined with the decorations can follow the geometric lines of the portal, thus creating a futuristic and dynamic aesthetic.

Find the decorations on page 42.







THE PORTALS TRADITIONAL

Inspired by classic houses and legacies of the past, traditional gates draw their inspiration from ancient forms that span the ages. Modernized with new colors and original openwork, they offer a new lease of life for a timeless style.

Whatever type of opening you need and the degree of privacy you want, CEBEL's traditional models will adapt to your needs. The hardest part will be making a choice among all these models.

ARICA OPENWORK



SAHARA



MAYON



BEIPAN



KUNSHAN



HAIWAN



THEIR FEATURES

In traditional portals, the forms of portals are in the spotlight (policeman's hat, arch and oblique). The gates also offer V-shaped interiors or openwork shapes. Guaranteed success year after year.

Their filling is infinitely customizable so that you can best adapt them to your expectations and needs.

LEAF / SLIDING

Each gate model exists in a swing or sliding version.

You can personalize it 100% by choosing the dimensions of your portal, but also by determining its filling, its colors, its customizations.

Design your gate from A to Z: don't hesitate to mix colors and slat sizes for even more originality.

EXTERIOR IN

AGREEMENT


Each model has its matching gate and fence. Do not hesitate to inquire for a completely matching exterior.



ARICA OPENWORK

"View Through"

The openwork ARICA gate creates a simple and functional entrance that combines traditional design and comfort. It transforms depending on the opening, always in a light and airy style.







ZOOM ON HIS SUCCESS

Depending on the blades chosen, the gates in the ARICA openwork range have a different design. Choose between a higher opening with a lower crossbar or the opposite. Each year, these models are among the best-selling.








SAHARA

"V-shaped"

Its filling in spaced strips or perforated sheet metal gives it a slender shape and a wasp waist. This family of straight gates has a more traditional style with its V shape.








ZOOM ON HIS SUCCESS

The SAHARA range offers numerous combinations between spaced slats and perforated sheets.

4 FILLINGS

AVAILABLE










MAYON

"Right and discreet"

The MAYON models are the rectangular version of the SAHARA range. It is a large collection of straight portals with vertical infills at different locations.










HIS SUCCESS

The MAYON range offers numerous combinations between simple spaced slats, Z slats against the opposite, trendy stainless steel bars and perforated sheets.

6 FILLINGS

AVAILABLE









BEIPAN

"The cocked hat of your entrance"

The gendarme hat is a very common form of gate in France. Its curvature is the charm of BEIPAN models.

The upper part gives its distinctive and elegant appearance to the gate. It can also be declined in its opposite form.






ZOOM ON

ITS SHAPE

With a bow and two points above the entrance, the constable hat is an eye-catching visual element. The interior can be full, semi-openwork or openwork according to your preferences







KUNSHAN

"The keystone of your home"

The curved, rising or falling shape of the KUNSHAN models gives the gate a soft and elegant line. It creates a sense of symmetry and balance for a visually calming and harmonious style.

It can also be declined in its opposite form.





ZOOM ON

ITS SHAPE

Arched gates often have an elegant, timeless design that adds an aesthetic and charming touch to the entrance to a property. The arch creates a soft appearance and can complement different architectural styles.








HAIWAN

"Pointing towards the sky"

The HAÏWAN bias-shaped model, also known as a cutaway or diagonal gate, is distinguished by its design which has an inclined shape. Unique and original, it helps to visually set a property apart.

It can also be declined in its opposite form.





ZOOM ON ITS SHAPE

The angled design can create an illusion of visual enlargement, making the entryway appear larger than it really is. This range can be adapted to different architectural styles depending on the infill details.







THE PORTALS CLASSICS

For those nostalgic for gates with classic lines, CEBEL offers a range of models with historical reflections, made entirely of aluminum. They are available in their shapes and possible openwork.

Much lighter and more manageable than iron, they also have a better lifespan with easy maintenance.

The classic range is an excellent compromise for those who want a gate that spans the ages by combining classic charm with a practical and welcoming design.

FULL



SEMI-OPENAGED



OPENWORKS



THEIR FEATURES

Classic gates imitate their wrought iron ancestors. They go perfectly with houses anchored in French heritage. Elegant and imposing, they give a distinguished look to your entrance.

They can be adorned with superior ornaments in the same color as the gate or in imitation bronze.

For even more character, opt for a rosette on your door leaf:



LEAF / SLIDING

Each gate model exists in a swing or sliding version.

You can personalize it 100% by choosing the dimensions

of your portal and determining its filling, its colors, its customizations.

Design your gate from A to Z!



PORTALS CLASSICS

"A link between past and future"

The classic gate, elegant and timeless, highlights your entrance and your property. It takes on the style of wrought iron and gives an impression of refinement. Modernized in aluminum, it plays a coin toss between past and future.





Zoom on

SHAPES

The classic range takes up the shapes that make up the charm of times gone by: gendarme hat or fitted hat. It is also available in a straight version for the upper part. Its mechanical aluminum design ensures easy-maintenance robustness and exceptional durability.










Zoom on

SCALLOPS

The openwork appearance of the portal lies in the presence of open spaces inside the frame. These openings can take the form of vertical bars, geometric patterns or more complex designs.

For a full look, choose festoons. These tall aluminum pieces installed between the bars protect your property from intrusions and prying eyes.





Zoom on **ORNAMENTS**

The upper part of the portal is decorated with finely crafted decorative details, such as scrolls, floral motifs or geometric elements inspired by traditional craftsmanship. The central part can accommodate similar details.

These embellishments add a refined aesthetic dimension while recalling bygone eras.

A style from the past that combines with the present.







RANGE CANDY

The DOUCEUR range offers essential and accessible models without compromising on quality. With several two-tone options, it also offers trendy models with a natural spirit: wood tone.

Choose a simple, efficient and secure portal while controlling your budget.

SIMPLE



BI-TONE



	SOFTNESS range	Custom made
Number of models	8	400+
Number of standard colors	4	25
Maximum leaf width	3,600mm	up to 6,000 mm (depending on model)
Maximum sliding width	4000mm	up to 6,000 mm (depending on model)
Guarantee	10 years on the structure 20 years on lacquering	25 years on the structure 25 years on lacquering

THEIR FEATURES

CEBEL has adapted its offering to offer more affordable gate models.

Still with the same quality and the same thickness of aluminum, the lower crosspiece here measures 80 mm. Without superfluous, the choice of joints is reduced, lacquered in the color of the gate to maintain the neat CEBEL finishes.

The DOUCEUR range offers limited dimensions and a predefined height, allowing more attractive prices.

LEAF / SLIDING

Each gate model exists in a swing or sliding version.

You can personalize it by choosing the width of your gate, but also by determining its filling and its colors.




CANDY SIMPLE

"Customized lining"

The simple models in the DOUCEUR range are based on the most common shapes on the French market. All four models are a more affordable version for your home.







CANDY BI TONE


"Double game, aluminum and wood"

The two-tone models in the DOUCEUR range play on materials with an imitation wood Aludibond plate. Trendy and original, they dress up your entryway even with a tighter budget.

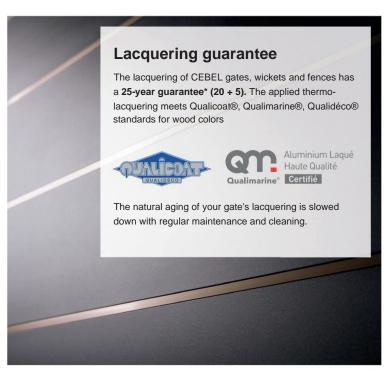


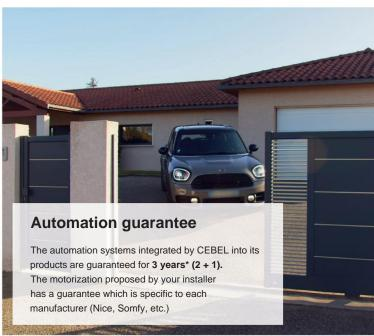


GUARANTEES













*CLUB CEBEL

The CEBEL Club is reserved for owners of a CEBEL product (outside the DOUCEUR range) installed by an Ambassador.

With the CEBEL Club, you can benefit from an extended warranty for your product:

25 years structural warranty25 years lacquering guarantee

Registration is free on:

www.cebel.fr/club-cebel-extension-garantie

at the CEBEL Club



MANUFACTURING SECRETS

The design of the gates integrates all the parameters, characteristics and properties of the materials and its constraints for incomparable quality.

CEBEL blade profiles are exclusive. They are among the thickest on the market (2 to 3 millimeters depending on the piece) and they are reinforced inside. This design, which adds around 30% of raw material, ensures CEBEL gates are robust.

Reinforced sleepers

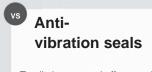
The crosspiece, which can be used to carry automation equipment, is reinforced by an aluminum profile 50 mm x 8 mm thick over the entire width of the leaf.



High performance pivots and hinges

The mechanisms with stainless steel ball bearings and brass cage facilitate rotation. The pivots and hinges accept the forces, particularly in the case of automation, without taking up play or creating friction over time.





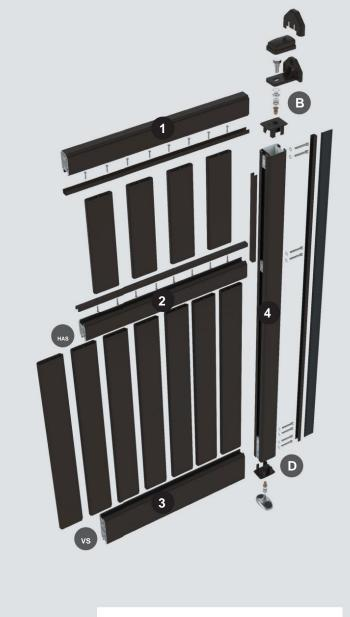
To eliminate sound effects and vibrations, CEBEL inserts EPDM seals in its profiles.



Stainless steel screws

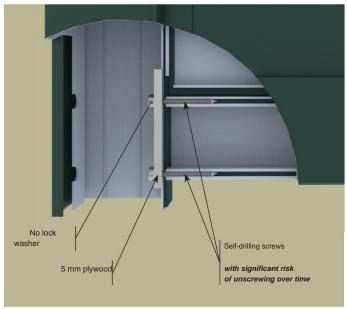
steel, resistant to corrosion. The assembly is much more robust than with self-drilling screws which, with automation, can unscrew more frequently over time.





- 1. Upper crossbar (80 x 50 x 2 mm)
- 2. Intermediate crosspiece (80 x 50 x 2 mm)
- 3. Low crossbar (160 x 50 x 2 mm)
- 4. Upright (80 x 60 x 2 mm)









ASSEMBLY MECHANICAL

Each CEBEL gate is made by hand in our workshop, without welding.


The assembly is carried out with the precision of a goldsmith to ensure a quality of production beyond the common.

Gates that are assembled manually can, if necessary, be dismantled and repaired locally to replace one or more parts. This helps avoid wastage of materials and limits the costs incurred.

INVISIBLE DETAILS

Each component of a CEBEL gate is selected for its mechanical properties, quality and aesthetic value of the materials. Subject to strong constraints (opening/closing), the connecting parts are as important as the leaves for the quality, robustness and lifespan of your gate.

SLIDING GATE




















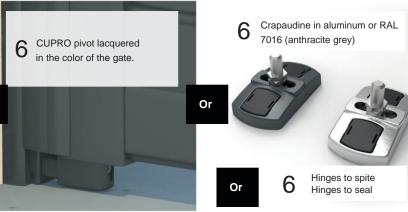













THE MODELS GLOSSARY

With a wide range of models, you are sure to find the one that suits you and your home. Are you more of a fan of simplicity with our ARICA range or more original with the decorative sheets from the ATACAMA range? The choice is yours.

Each gate model is available in swing and sliding versions.







MAUNA LOA P.54 - MALO00_B_P2B2




ATACAMA P.60 - ATAC23_B_P1TB



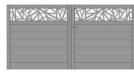
ATACAMA P.60 - ATAC31_B_P1TB




ATACAMA P.60 - ATAC23_B_P6TB




ATACAMA P.60 - ATAC31_B_P6TB




ATACAMA P.60 - ATAC23_B_P2TB




ATACAMA P.60 - ATAC31_B_P2TB



ATACAMA P.60 - ATAC31_B_L6TB



ATACAMA P.60 - ATAC31_B_L2TB



RAFF00_B_P1



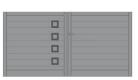
KRUB01_B_L2P1



GANYMEDE P.66 - GANY09_B_P1



GANYMEDE P.66 - GANY09_B_V1



GANYMEDE P.66 - GANY09_B_P6



GANYMEDUS P.66 - GANY09_B_P2



GANYMEDUS P.66 - GANY09_B_P3



CARENE P.68 - CARE09_B_P6DA



CARENE P.68 - CARE09_B_P2DA



HULL P.68 - CARE09_B_P3DA



ORION P.68 - ORIO09_B_S6DA



ORION P.68 - ORIO09_B_S2DA



ORION P.68 - ORIO09_B_S3DA



ARICA openwork P.74 - ARIC23_B_LEP1



ARICA openwork P.74 - ARIC23_B_LEV1



ARICA openwork P.74 - ARIC23_B_LEID



ARICA openwork P.74 - ARIC13_B_LEP1




ARICA openwork P.74 - ARIC13_B_LEV1



ARICA openwork P.74 - ARIC13_B_LEID



ARICA openwork P.74 - ARIC00_B_LE




ARICA openwork P.74 - ARIC00_B_BB




ARICA openwork P.74 - ARIC12_B_LELE




ARICA openwork P.74 - ARIC12_B_BBBB




ARICA openwork P.74 - ARIC00_B_LH




ARICA openwork P.74 - ARIC12_B_LHLH



ARICA openwork P.74 - ARIC00_B_L6



ARICA openwork P.74 - ARIC12_B_L6L6



ARICA openwork P.74 - ARIC00_B_L2



ARICA openwork P.74 - ARIC12_B_L2L2











SAHARA P.76 - SAHA50_B_P1LE



SAHARA P.76 - SAHA52_B_P1LE





SAHARA P.76 - SAHA52_B_P6LE


SAHARA P.76 - SAHA51_B_P6LE



SAHARA P.76 - SAHA50_B_P2LE



SAHARA P.76 - SAHA52_B_P2LE





KUNSHAN P.82 - KUNS30_B_V1



KUNSHAN P.82 - KUNS30_B_ID



KUNSHAN P.82 - KUNS52_B_V1V1



KUNSHAN P.82 - KUNS52_B_IDIG



HAIWAN P.84 - HAIW23_B_LEV1



HAIWAN P.84 - HAIW23_B_LEP1



HAIWAN P.84 - HAIW23_B_LEID



HAIWAN P.84 - HAIW13_B_LEV1



HAIWAN P.84 - HAIW13_B_LEP1



HAIWAN P.84 - HAIW13_B_LEID



HAIWAN P.84 - HAIW00_B_V1



HAIWAN P.84 - HAIW00_B_ID



HAIWAN P.84 - HAIW12_B_V1V1



HAIWAN P.84 - HAIW12_B_IDIG



HAIWAN P.84 - HAIW53_B_LEV1



HAIWAN P.84 - HAIW53_B_LEP1



HAIWAN P.84 - HAIW53_B_LEID



HAIWAN P.84 - HAIW43_B_LEV1



HAIWAN P.84 - HAIW43 B LEP1



HAIWAN P.84 - HAIW43 B LEID



HAIWAN P.84 - HAIW30_B_V1



HAIWAN P.84 - HAIW30_B_ID



HAIWAN P.84 - HAIW52_B_V1V1






HAIWAN P.84 - HAIW52_B_IDIG



CLASSIC P.88 - ARLETT_B_BFTO



CLASSIC P.88 - DIANE_B_BBTO



CLASSIC P.88 - DIANE_B_BFTO



CLASSIC P.88 - EDMOND_B_BBTO



CLASSIC P.88 - EDMOND_B_BFTO



CLASSIC P.88 - ALBERT_B_BFTO

CLASSIC P.88 - EMILE_B_BBTO




CLASSIC P.88 - ARLETT_B_BBTO

CLASSIC P.88 - EMILE_B_BFTO



CLASSIC P.88 - JULES_B_BBTO



CLASSIC P.88 - JULES_B_BFTO



CLASSIC P.88 - NELSON_B_BBTO



CLASSIC P.88 - NELSON_B_BFTO




SOFTNESS P.94 - MERC00_B_P1



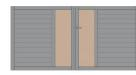
SOFTNESS P.94 - HYDR13_B_LEP1




SOFTNESS P.94 - RACI23_B_LEP1



SOFTNESS P.94 - HIYO50_B_P1LE



SOFTNESS P.94 - ARAL31_B_P1BO



SOFTNESS P.94 - NYOS02_B_P1BO



SOFTNESS P.94 - STRA31_B_BOL6

